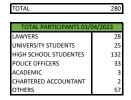
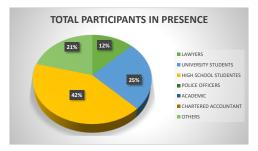
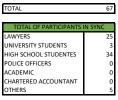
LESSON 16 - 03/04/2023

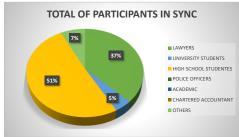




TOTAL	24
TOTAL PARTICIPANTS IN P	RESENCE
LAWYERS	3
UNIVERSITY STUDENTS	6
HIGH SCHOOL STUDENTES	10
POLICE OFFICERS	0
ACADEMIC	0
CHARTERED ACCOUNTANT	0
OTHERS	5





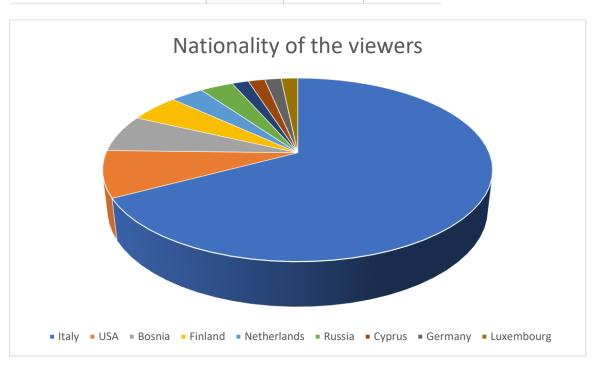


TOTAL	189
TOTAL PARTICIPANTS A	SYNC
LAWYERS	0
UNIVERSITY STUDENTS	16
HIGH SCHOOL STUDENTES	88
POLICE OFFICERS	33
ACADEMIC	3
CHARTERED ACCOUNTANT	2
OTHERS	47



3 April – Website

•	Acquisizione		
Paese	Utenti ↓	Nuovi utenti	Sessioni
	62 % del totale: 100,00% (62)	30 % del totale: 100,00% (30)	83 % del totale: 100,00% (83)
1. Italy	41 (66,13%)	17 (56,67%)	56 (67,47%)
2. Inited States	5 (8,06%)	2 (6,67%)	6 (7,23%)
3. Bosnia & Herzegovina	4 (6,45%)	3 (10,00%)	5 (6,02%)
4. He Finland	3 (4,84%)	3 (10,00%)	3 (3,61%)
5. Netherlands	2 (3,23%)	2 (6,67%)	2 (2,41%)
6. Russia	2 (3,23%)	0 (0,00%)	5 (6,02%)
7. Austria	1 (1,61%)	1 (3,33%)	1 (1,20%)
8. Cyprus	1 (1,61%)	0 (0,00%)	1 (1,20%)
9. Germany	1 (1,61%)	1 (3,33%)	1 (1,20%)
10. Luxembourg	1 (1,61%)	0 (0,00%)	2 (2,41%)



3 April – Social Networks

INSTAGRAM		
Reach accounts	Interactions	Total followers
668 (+186%)	66 (+120%)	260 (+3,1%)

TWITTER		
Impressions	Profile visitors	Engagements
10	0	0

LINKEDIN	
Visualizations	Impressions
106	185

Reach

Facebook Page reach (i)

